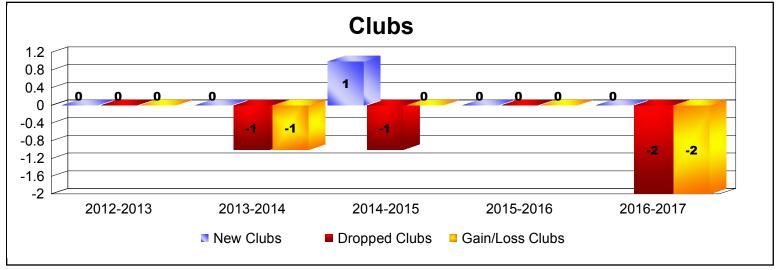
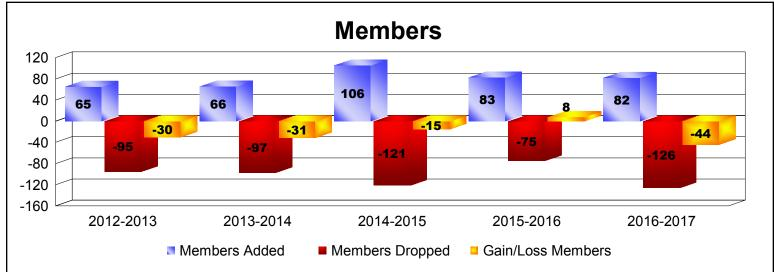
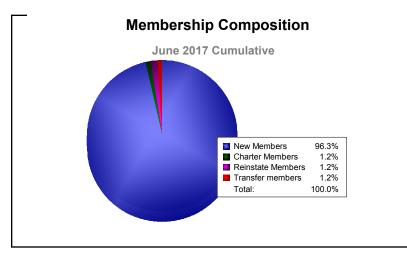
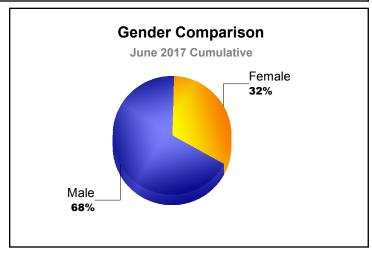
Year	New Clubs	Dropped Clubs	Gain/ Loss Clubs	New Members	Charter Members	Reinstate Members	Transfer Members	Total Member Added	Total Members Dropped	Gain/ Loss Members
2012-2013	0	0	0	62	0	2	1	65	-95	-30
2013-2014	0	-1	-1	43	1	7	15	66	-97	-31
2014-2015	1	-1	0	73	22	6	5	106	-121	-15
2015-2016	0	0	0	76	1	4	2	83	-75	8
2016-2017	0	-2	-2	79	1	1	1	82	-126	-44
Average	0	-1	-1	67	5	4	5	80	-103	-22







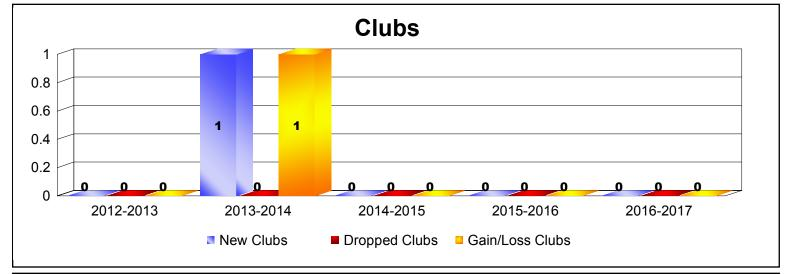


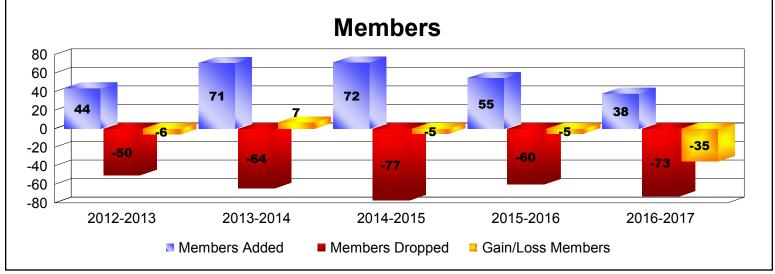
MBR0065 Page 1 of 3 7/21/2017 12:48:30PM

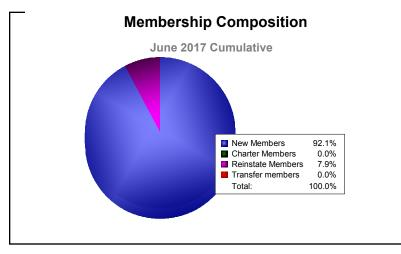
District 19 E IDAHO

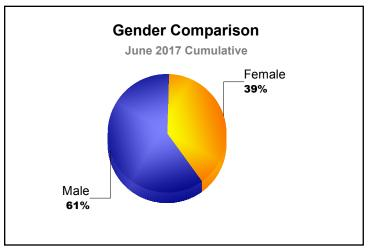
As of June 2017 Cumulative

Year	New Clubs	Dropped Clubs	Gain/ Loss Clubs	New Members	Charter Members	Reinstate Members	Transfer Members	Total Member Added	Total Members Dropped	Gain/ Loss Members
2012-2013	0	0	0	36	0	6	2	44	-50	-6
2013-2014	1	0	1	35	23	9	4	71	-64	7
2014-2015	0	0	0	53	0	13	6	72	-77	-5
2015-2016	0	0	0	47	1	3	4	55	-60	-5
2016-2017	0	0	0	35	0	3	0	38	-73	-35
Average	0	0	0	41	5	7	3	56	-65	-9



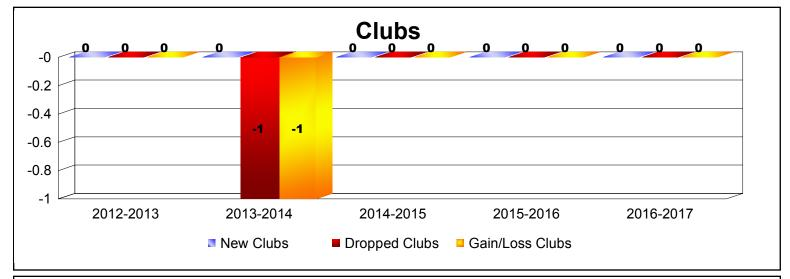


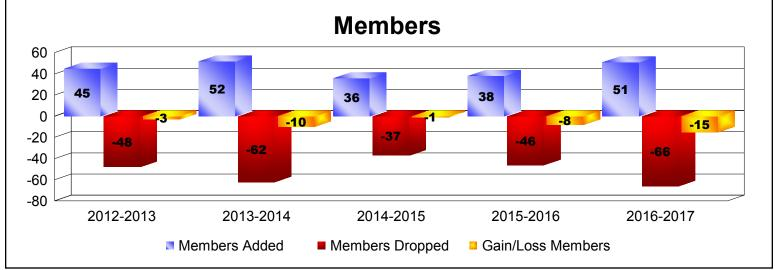


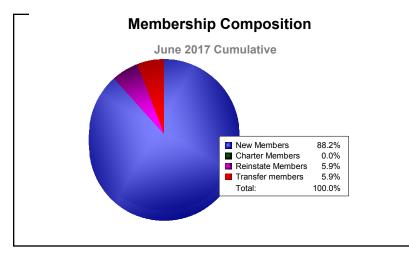


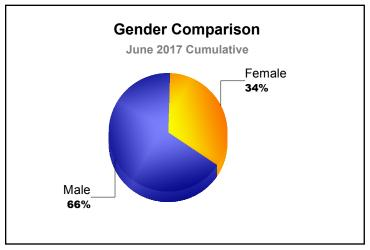
MBR0065 Page 2 of 3 7/21/2017 12:48:30PM

Year	New Clubs	Dropped Clubs	Gain/ Loss Clubs	New Members	Charter Members	Reinstate Members	Transfer Members	Total Member Added	Total Members Dropped	Gain/ Loss Members
2012-2013	0	0	0	36	0	1	8	45	-48	-3
2013-2014	0	-1	-1	48	0	2	2	52	-62	-10
2014-2015	0	0	0	32	0	2	2	36	-37	-1
2015-2016	0	0	0	35	0	2	1	38	-46	-8
2016-2017	0	0	0	45	0	3	3	51	-66	-15
Average	0	0	0	39	0	2	3	44	-52	-7









MBR0065 Page 3 of 3 7/21/2017 12:48:30PM